### Super-Luminescent Light Emitting Diode Device


#### IPSDD0706 (770nm)

#### **Features**

- Wide Optical Bandwidth
- Customer Wavelength Available
- High Output Power in SM/or PM Fiber

#### **Applications**

- Broadband Light Source
- Fiber Optic Sensor (FOS)
- Biomedical Imaging Device
- Illumination for OCT System



#### **Device Specifications**

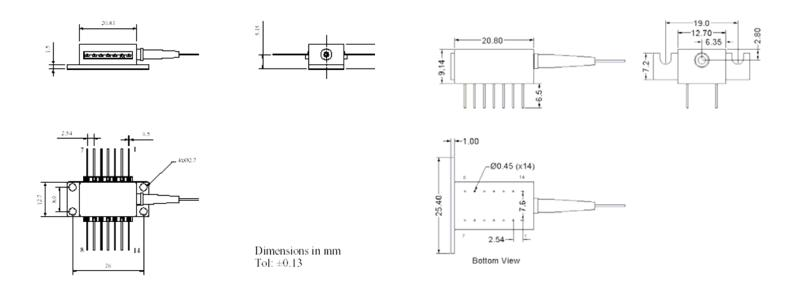
Parameter	Symbol	Min.	Тур.	Max.	Unit
Central Wavelength	$\lambda_{\mathrm{c}}$	760	770	780	nm
3dB Bandwidth	$\Delta \lambda_{ m 3dB}$	22	25	-	nm
Output Power in SM Fiber	Po	5	8	-	mW
Spectral Modulation Depth <sub>p-p</sub>	Δ	-	0.1	0.15	dB
Operating Current	$I_{\mathrm{F}}$	-	140	200	mA
Back Facet Monitor	Available upon request				

### **Absolute Maximum Ratings**

Parameter	Min.	Max.	Unit	
Operating Temperature	- 20	70	°C	
Storage Temperature	- 40	85	°C	
TEC Drive Current	-	1.5	A	
TEC Drive Voltage	-	3.6	V	
Maximum Current	220		mA	
Thermistor Resistance	10kΩ @ 25°C			
SLD Chip Temperature Setting	25°C			
Fiber Type	SMF/PMF/MMF			
Fiber Jacket	250μm tight buffer with 900μm loose tube			
Package	14-pin DIL/14-pin BUT/8-pin BUT			
Lead Solder Temperature	260°C for 10 Seconds			

All information contained herein is believed to be accurate and is subject to change without notification. No responsibility is assumed. Please contact InPhenix for more information. InPhenix and the InPhenix logo are trademarks of InPhenix Inc. All rights are reserved.

#### **Package Dimensions**



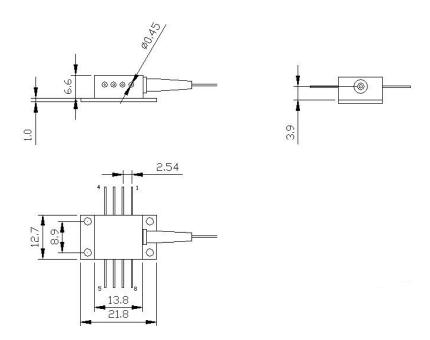
14-Pin BUT Package

14-Pin DIL Package

#### **Pin Definition**

14-pin BUT package			14-pin DIL package				
Pin	Function	Pin	Function	Pin	Function	Pin	Function
1	TEC (+)	8	NC	1	TEC (+)	8	NC
2	Thermistor	9	NC	2	NC	9	SLD (-)
3	NC	10	SLD (+)	3	NC	10	Case
4	NC	11	SLD (-)	4	NC	11	Thermistor
5	Thermistor	12	NC	5	SLD (+)	12	Thermistor
6	NC	13	Case	6	NC	13	NC
7	NC	14	TEC (-)	7	NC	14	TEC (-)

• If the SLD is ordered with a Back Facet Monitor, Pin 7 is PD-Cathode and Pin 8 is PD+Anode



8-Pin BUT Package

#### **Pin Definition**

8-pin BUT package				
Pin	Function			
1	TEC (+)			
2	NC			
3	NC			
4	SLED (+)			
5	SLED (-)			
6	Thermistor			
7	Thermistor			
8	TEC (-)			

#### **Part Numbering System**

	IPSDDXXXXX -	
Model: IPSDDXXXX: SLD	Device	
Package: 1: 14-pin DIL 2: 8-pin Butterfly 3: 14-pin Butterfly		
Fiber Type: 1: SM Fiber 2: PM Fiber	3: MM Fiber	
Jacket Type: 1: 900μm 2: 250μm tight buffer	<u> </u>	
Connector Type: 0: No Connector 3: FC/APC 4: FC/UPC	7: SC/APC 8: SC/UPC	

#### **Back Facet Monitor:**

Available upon request

**Example:** IPSDD0805-1224: 850nm SLD in 14-pin DIL with 250µm tight buffered PM Fiber with FC/UPC connectors

#### **Corporate Office**

250 North Mines Rd Livermore, CA 94551 Tel: 925.606.8809 Fax: 925.606.8810 www.inphenix.com sales@inphenix.com